
Vishay Sfernice



Document Number: 51021

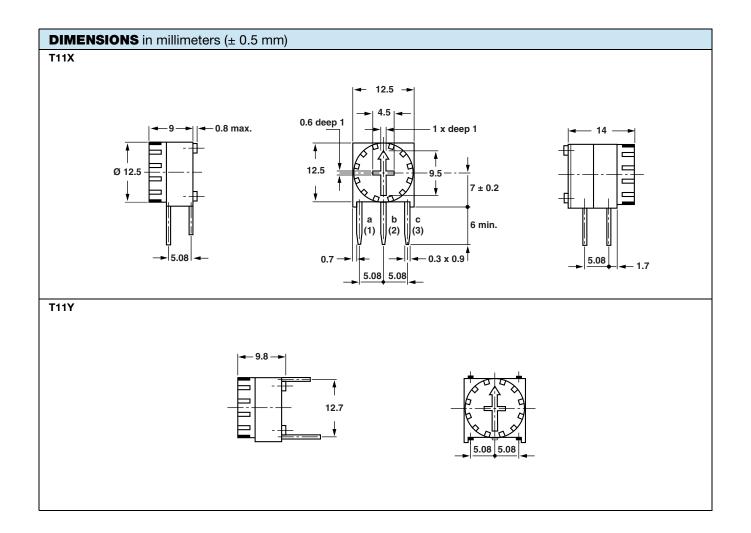
Revision: 15-Nov-10

12.5 mm Square Modular Cermet Trimmer



FEATURES

- Knob included
- 0.5 W at 70 °C
- Industrial grade
- Up to 5 modules
- Switches and detents available
- Tests according to CECC 41000 or IEC 60393-1
- Available in conductive plastic
- High rotational life up to 2000 cycles
- X and Y styles
- Compliant to RoHS Directive 2002/95/EC





12.5 mm Square Modular Cermet Trimmer

ELECTRICAL SPECIFICATIONS						
Resistive element	Cermet					
Electrical travel	270° ± 10°					
Resistance range	22 Ω to 4.7 M Ω					
Standard series E3	1 - 2.2 - 4.7 and on request 1 - 2 - 5					
Standard	± 20 %					
Tolerance On request	± 5 % or ± 10 %					
Linear	0.5 W at + 70 °C					
Logarithmic laws, L, F, or S and ganged elements	0.25 W at + 70 °C					
Power rating	0.75 N U 0.50 0.25 0 20 40 60 70 80 100 125 140 AMBIENT TEMPERATURE IN °C					
Circuit diagram	$ \begin{array}{c} \overset{\mathbf{a}}{\bigcirc} & & & & \overset{\mathbf{c}}{\bigcirc} \\ (1) & & \overset{\mathbf{c}}{\triangleright} & & & & \\ \mathbf{b} & \overset{\mathbf{c}}{\bigcirc} & & & & \\ (2) & & & & & \\ \end{array} $					
Resistance laws	90 % Vs. γ % 50 % $\alpha = \beta = 15^{\circ} \pm 5^{\circ}$ 10 % $\alpha = \beta = 15^{\circ} \pm 5^{\circ}$ Electrical travel 270° Mechanical travel 300°					
Temperature coefficient (for Rn \geq 100 Ω) (typical)	± 100 ppm/C					
Limiting element voltage	350 V					
Contact resistance variation	2 % Rn or 3 Ω (linear law)					
End resistance (typical)	2 Ω					
Independant linearity (typical)	± 3 % (linear law)					
Middle keying point (C V1M typical)	± 3 %					
Insulation resistance	10 ⁶ MΩ (500 V _{DC})					
Dielectric strength (RMS)	1500 V _{RMS}					

Vishay Sfernice

12.5 mm Square Modular Cermet Trimmer



MECHANICAL SPECIFICATIONS				
Mechanical travel	300° ± 5°			
End stop torque (max. Ncm)	35			
Mechanical life	2000 cycles			
Terminals	Pure Sn (code e3)			

ENVIRONMENTAL SPECIFICATIONS					
Temperature range	- 55 °C to + 125 °C				
Climatic category	55/125/56				
Sealing	Enables cleaning IP64				

MARKING

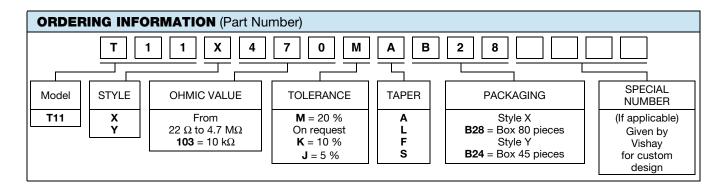
- · Vishay trademark
- Model
- Ohmic value (in Ω , $k\Omega$, $M\Omega$)
- Tolerance (in %)
- · Manufacturing date
- Marking of terminal 3

PACKAGING

Style Y

• Carton box of 45 pieces, code B24/BO45

• Carton box of 80 pieces, code B28/BO80



DESCRIPTION (for information only)									
T11	Х	470U	20 %	A		ВО	e3		
MODEL	STYLE	VALUE	TOLERANCE	TAPER	SPECIAL	PACKAGING	LEAD FINISH		



Legal Disclaimer Notice

Vishay

Disclaimer

ALL PRODUCT, PRODUCT SPECIFICATIONS AND DATA ARE SUBJECT TO CHANGE WITHOUT NOTICE TO IMPROVE RELIABILITY, FUNCTION OR DESIGN OR OTHERWISE.

Vishay Intertechnology, Inc., its affiliates, agents, and employees, and all persons acting on its or their behalf (collectively, "Vishay"), disclaim any and all liability for any errors, inaccuracies or incompleteness contained in any datasheet or in any other disclosure relating to any product.

Vishay makes no warranty, representation or guarantee regarding the suitability of the products for any particular purpose or the continuing production of any product. To the maximum extent permitted by applicable law, Vishay disclaims (i) any and all liability arising out of the application or use of any product, (ii) any and all liability, including without limitation special, consequential or incidental damages, and (iii) any and all implied warranties, including warranties of fitness for particular purpose, non-infringement and merchantability.

Statements regarding the suitability of products for certain types of applications are based on Vishay's knowledge of typical requirements that are often placed on Vishay products in generic applications. Such statements are not binding statements about the suitability of products for a particular application. It is the customer's responsibility to validate that a particular product with the properties described in the product specification is suitable for use in a particular application. Parameters provided in datasheets and/or specifications may vary in different applications and performance may vary over time. All operating parameters, including typical parameters, must be validated for each customer application by the customer's technical experts. Product specifications do not expand or otherwise modify Vishay's terms and conditions of purchase, including but not limited to the warranty expressed therein.

Except as expressly indicated in writing, Vishay products are not designed for use in medical, life-saving, or life-sustaining applications or for any other application in which the failure of the Vishay product could result in personal injury or death. Customers using or selling Vishay products not expressly indicated for use in such applications do so at their own risk. Please contact authorized Vishay personnel to obtain written terms and conditions regarding products designed for such applications.

No license, express or implied, by estoppel or otherwise, to any intellectual property rights is granted by this document or by any conduct of Vishay. Product names and markings noted herein may be trademarks of their respective owners.

Material Category Policy

Vishay Intertechnology, Inc. hereby certifies that all its products that are identified as RoHS-Compliant fulfill the definitions and restrictions defined under Directive 2011/65/EU of The European Parliament and of the Council of June 8, 2011 on the restriction of the use of certain hazardous substances in electrical and electronic equipment (EEE) - recast, unless otherwise specified as non-compliant.

Please note that some Vishay documentation may still make reference to RoHS Directive 2002/95/EC. We confirm that all the products identified as being compliant to Directive 2002/95/EC conform to Directive 2011/65/EU.

Vishay Intertechnology, Inc. hereby certifies that all its products that are identified as Halogen-Free follow Halogen-Free requirements as per JEDEC JS709A standards. Please note that some Vishay documentation may still make reference to the IEC 61249-2-21 definition. We confirm that all the products identified as being compliant to IEC 61249-2-21 conform to JEDEC JS709A standards.

Revision: 02-Oct-12 Document Number: 91000